



Big Data and Serialization for Supply Chain Value Creation

Examples from the healthcare industry

6th European Conference on ICT for Transport Logistics (ECITL), Zaragoza Spain
October 23-25, 2013

Stephen Miles, MS, Research Affiliate and Consultant S_miles@mit.edu



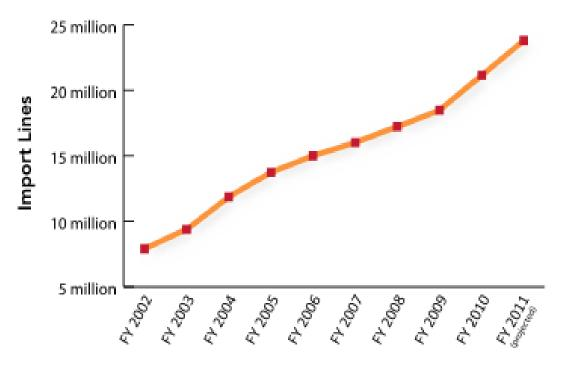


Agenda

- Managing risk in globalizing supply chains
- Big Data in the pharma value chain
- 7 data flows Serialization learnings from Biologics
 - 1) Physical movement of goods/aggregation
 - 2) Data about the goods
 - 3) Quality data
 - 4) Legal data (custody)
 - 5) Financial data
 - 6) Regulatory data
 - 7) Product Lifecycle Management
- Mobile/IT innovations "Connecting the Dots"



Growth of FDA Regulated Imports



FY = U.S. Government fiscal year

NOTE: An import line represents the portion of a shipment listed as a separate item on an import entry document. Items must be listed separately if their tariff description differs from other items in the shipment.

Source: Veneziano, D. 2011. Import Stats FY 2002-2010. U.S. FDA, Division of Import Operations and Policy, Office of Regulatory Affairs, Washington, DC.



Center for Biomedical Innovation



Big Data in Healthcare

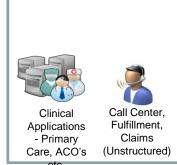








mHealth



Clinical Systems (EHRs)



Unstructured Data













Clinical Data Repository
Enterprise Data Warehouse
OLTP/OLAP









Analytics Data Mining Predictive Modeling



Abhi Dhar, CTO, eCommerce, Walgreens

External Partners 2012 Auto-ID Labs Big Data Conference ECITL 2013; S miles@mit.edu

Center for Biomedical Innovation

Smartphones impact operations

SCAN>40%

of online prescriptions from mobile

2012 MIT Auto-ID Labs Big Data Conference Abhi Dhar | CTO eCommerce





Center for Biomedical Innovation 7 Flows



Alignment of flows is pivotal to ensure Success: Living up to the Expectation and Commitment

Quantity, Time, Logistics, Inventory, Supply/Demand model, Conditioned, Security, Samples, Training kits

Pending changes, process improvements, alternative formulations, variations

Time lag between filing and commercialization, details of approval incl Q&A, post-approval variations, artwork, product differentiation & filing, registration details

Tax structure, i.a. Intercompany settings, Transfer pricing, Price management, alternative supply channels, competition, COGS, Free goods

Regulatory
Flow

Tax/Finance
Flow

Tax/Finance
Flow

Regulatory
Flow

Tax/Finance
Flow

Tax/Finance
Flow

Legal
Flow

Legal
Flow

ERP, BOM, SKUs, CoA Approved specifications verification

> Product release, validation, Qualification, Country specific specs, Quality Agreements, QP awareness, traceability, last minute deviations

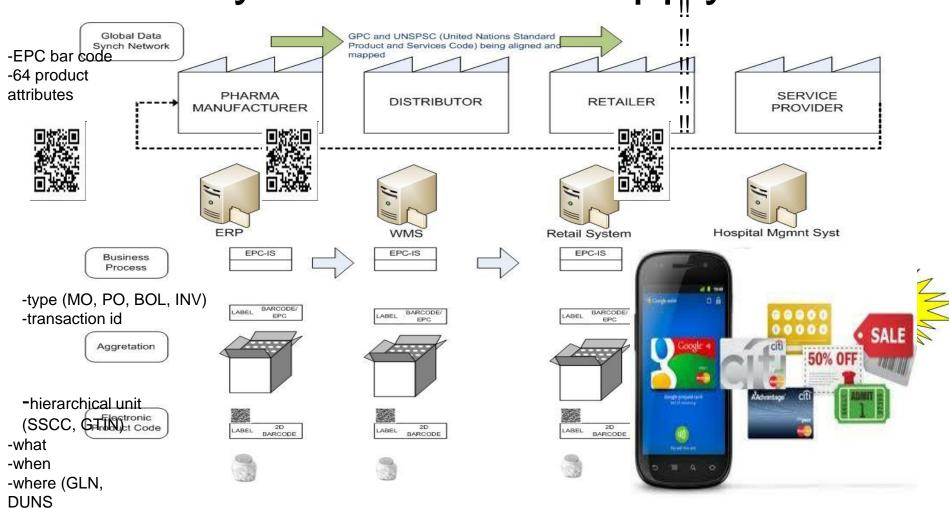
Product Liability, Ownership, Accountability, Contracts (intercompany), Point of sale, IP protection and registrations Laurent Boer, VP Global Distribution & Logistics







1. Physical Flow of Supply Events



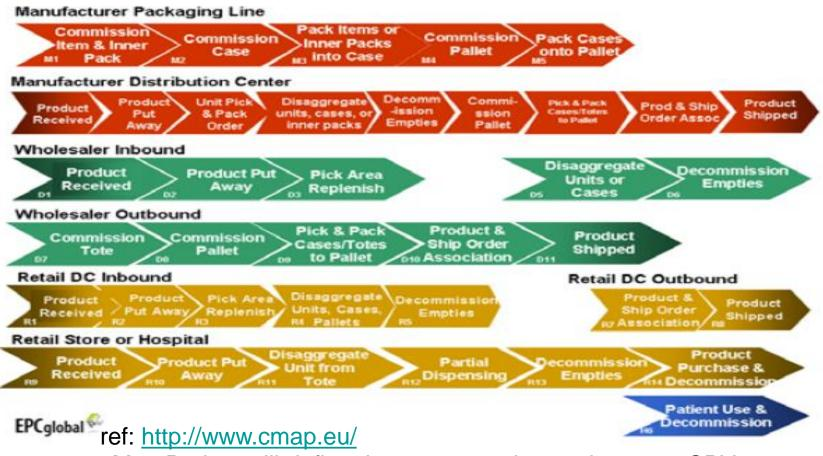
+long/lat...)



Center for Biomedical Innovation



2. Data Flows in Processes

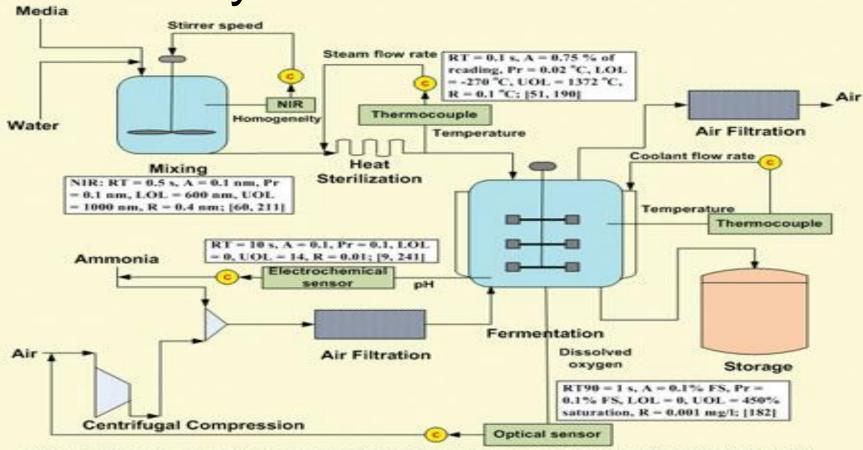


cMap Project will define the correspondences between CPV, eCI@ss, GPC and UNSPSC and mappings





3. Quality Flows - GMP and QbD



RT: response time, A: accuracy, Pr: precision, LOL: lower operating limit, UOL: upper operating limit, R: resolution, FS: full scale, []: reference number in the knowledge base





4. Legal Flows - Common Risk Analysis







5. Finance Flows - Who owns the data?

- Market disruptors
 - Outsourced Excipients, API's
 - Recombinant proteins,
 vaccines, and antibodies 50%
 of revenue top 100 drugs
 - Disintermediating supply chain
 - Cell based therapies are direct to clinic
 - Medical device consumables enabled by RFID;
 - 20% of hospital purchases







6. Regulatory Flows – FDA Roadmap

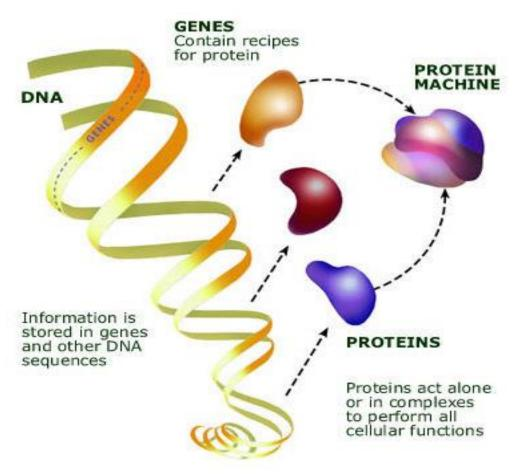






7. PLM Data made up of lots Little Data

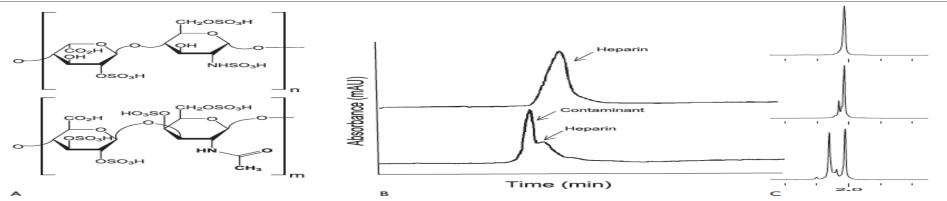
Semantic Mark-up "Rich Snippets"







Linking Physical to Information Flows



Detection of a contaminant within heparin.

A) Structure of heparin (top) and OSCS (bottom) shown in acidic form.

B) Representative CE results for a clean heparin sample (top) and a contaminated heparin sample containing OSCS (bottom) an 4th 9th 17th Feb 8th-11th Feb 28th Mar 5th 17th 23rd-Apr 9th Dec 18th Baxter FDA Epidemiological First Observations International First FDA Baxter Expands Announces Meeting of 4 at St. Louis Studies Notification Recalls Recall/FDA Identity Regulators Published Children's Hospital Heparin Health of OSCS Advisorv in vitro/in vivo Structural/ CDC Informs FDA Announces CDC/FDA Biological Biological FDA of Link Health CE/NMR Studies to Baxter Heparin Studies Advisory Screening Tests Published 2007—"From crisis to opportunity: Merspective on the heparin crisis;"

Ram Sasisekharan1; Zachary Shriver2

ECTIL 2013; S_miles@mit.edu







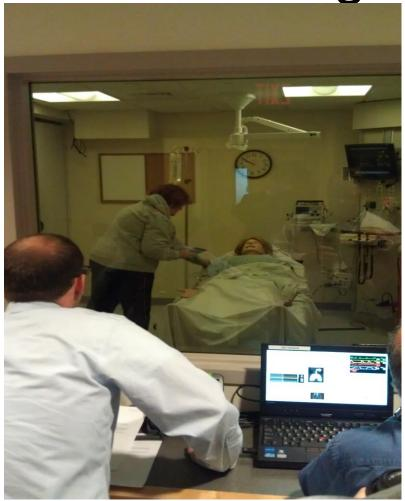
BWH Biomedical Research Institute Translatable Technologies & Care Innovation Grant 10/24/2013 ECITL 2013; S_miles@mit.edu






MID-ID LARS

Monitoring the Interaction





Adam Landman, MD, Stephen Miles, Pamela Neri, Anne Bane MPH, Micheal Sweet 10/24/13 Michael Dinsmorei ECITL 2013; S_miles@mit.edu





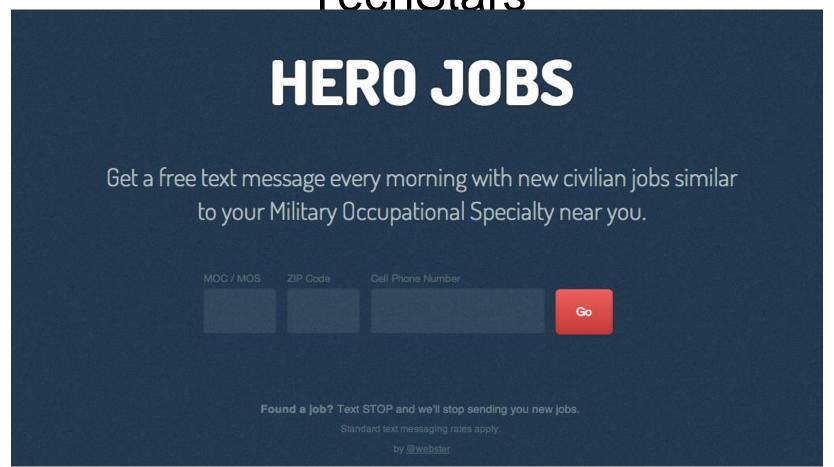
(IT) API's and Schema.org







Patriot Boot Camp - Aneesh Chopra - TechStars



Center for Biomedical Innovation



Open Supply Chain API's

Ingredients

Leo Bonnani, MIT Media Lab PhD, SourceMap u ses networks to **optimize** industries and encourage ethical **sourcing**. Using touchscreen displays, industry representatives pool information about their supply chains plan

economic

development suppl

y chain ethics







Thank you!

About Me:

- Research Affiliate, CBI
- Research Scientist, Auto-ID Labs
- Adjunct Research Professor, Zaragoza Logistics Center
 EC FP7 CASSANDRA Supply Chain Security Project
- Principal Consultant in Auto-ID Serialization and Event Management
- Member executive teams at IronBridge Networks, NMS Communications, Officenet, Computer Field Services





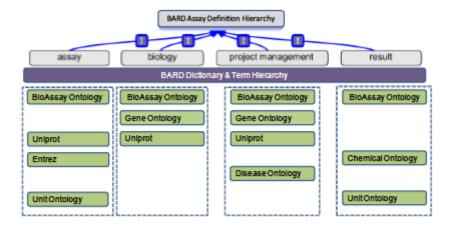


APPENDIX





BioAssay Research Database



The use of authoritative, structured language enables queries and data mining not possible with unstructured, free-text assay descriptions or ambiguous terminology.

PubChem	BARD
Missing or fuzzy assay definitions, experiments and project concepts	Introduce assay definitions, experiments and projects
'Column header' centric with concentration details embedded	Result types and concentrations as experimental variables
Extensive use of unstructured text	Transition to structured use of common language



AUTO-ID LABS

Semantic Markup - Rich Snippets

```
Microdata (schema.org)
                       RDFa
                               Turtle
 <!-- on the payment info (or any other static) page, we define the
      non-standard payment method -->
 <h1 itemscope itemtype="http://purl.org/goodrelations/vl#PaymentMethod"</p>
     itemprop="http://schema.org/name"
     itemid="http://acme.com/payment/#giftcard">ACME Gift Card</hl>
 <!-- on the offer page, indicate this payment option -->
 <div itemscope itemtype="http://schema.org/Offer" itemid="#offer">
   <div itemprop="name">Hepp Technology Color TV</div>
   <div itemprop="description">This TV set is the ideal multimedia center
 for your home</div>
   Payment:
   <a itemprop="http://purl.org/goodrelations/v1#acceptedPaymentMethods"</p>
      href="http://acme.com/payment/#giftcard">ACME Gift Cards</a> or
   <link itemprop="http://purl.org/goodrelations/vl#acceptedPaymentMethods"</pre>
      href="http://purl.org/goodrelations/vl#Cash" />cash
 <!-- other offer properties follow here -->
 </div>
```

http://www.heppnetz.de/ontologies/goodrelations/v1.html

Center for Biomedical Innovation E-Freight Ontology as Good Relations?

e-Freight D2.3 - The e-Freight Ontology

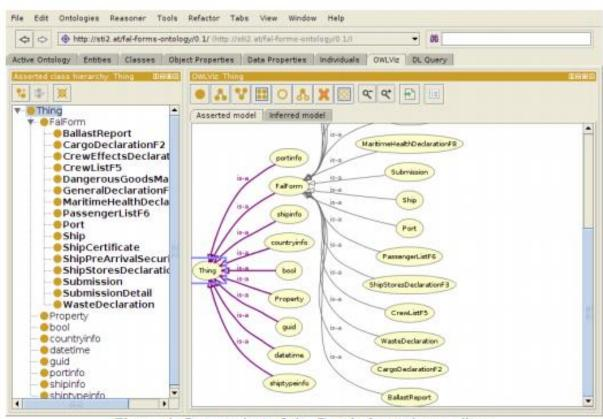


Figure 1: Screenshot of the Protégé ontology editor.

